

Summer Institute for the Gifted 2011 Online application for scholarship oganizations and groups

SIG has developed an online applications for our scholarship organizations and other groups to assist in the coordination of student applicants and reduce the paperwork required on the behalf of roganizers, students and SIG.

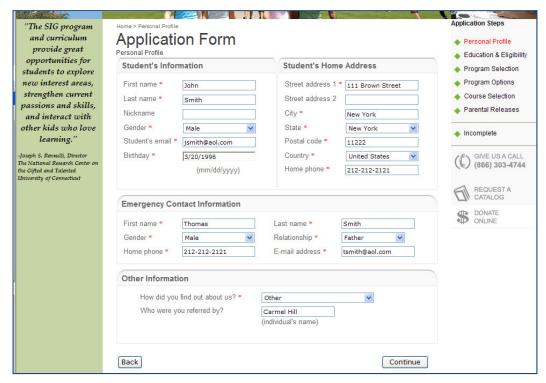
Students will be able to apply online quickly using the process outlined below. The application fee payment page has been bypassed.

Organizers should provide the following link to their applicants. https://webapps3.aifs.com/sig/application/grouplanding.aspx

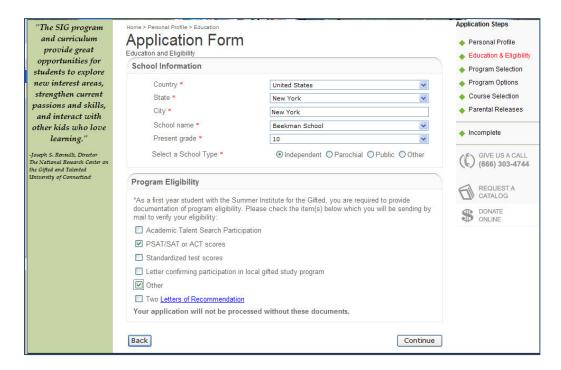
The link will bring the applicant to the following page.



1. The applicant selects the provider's name he or she is affiliated with and click on continue.



- 2. Enter the personal information for the student in the upper fields.
- 3. Enter emergency contact information. This should be a parent / guardian who can be reached in case of an emergency while the student is at the program.
- 4. Enter how the student heard about SIG in the lower fields.



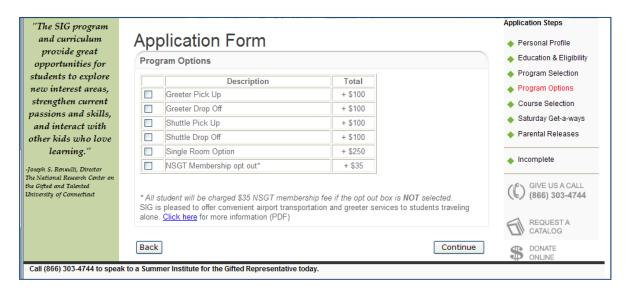
- 5. Enter the school information for the student in the upper fields.
- 6. Select the method of eligibility that will be submitted to SIG. Students chosen by scholarship organizations and groups may select other since they have been selected to attend the SIG program.



7. The applicant selects the type of program he or she will be attending (i.e. day, commuter, residential)

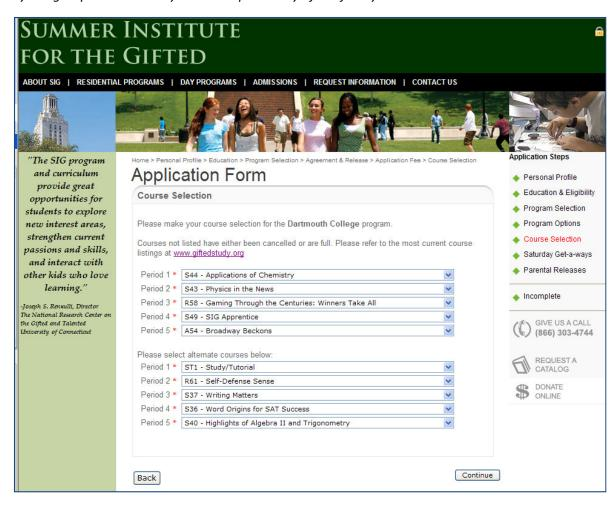


8. The student selects which program he or she will be attending.



9. The student selects program options that may be required. (i.e. shuttle and greeter if the student will be traveling to the program alone by airplane)*

^{*} Groups and organizations should inform participants in advance what options are covered financially by the group and what may be the responsibility of the family.



10. Student selects courses. A first and alternate choice needs to be chosen for each academic period.



11. Student selects three types of Saturday trips they would like to participate in.



12. The parent or the guardian of the student should check the appropriate boxes on the Parental Releases page.



- 13. The student's application is now complete.
- 14. The student should print a summary of the application for his or her records.
- 15. The student will receive an acceptance email once the application has been reviewed and participation has been verified with the group or organization.
- 16. The acceptance email will contain the student ID and link to the SIG student portal that contains important information regarding the program and allows the family to fill in supplemental information (i.e. T-shirt size, allergies and dietary restrictions, roommate requests, etc.) The required medical forms should also be downloaded from the website, completed by the parent / guardian and pediatrician and returned to SIG no later than May 15, 2011.